

FreedomShowers.com

ACCESSIBILITY PROFESSIONALS

# Freedom Accessible Corner Shower Pan 61" x 61"



Lifetime Limited Warranty

Model APF6060BFPANDE

61" x 61" x 4 1/2"

One Piece Corner Shower Pan

1 1/4" barrier free threshold with pre-leveled and reinforced shower base for easy installation

Textured Floor

Durable, luxurious and easy to clean applied acrylic

Accessories available:
Grab bars, folding shower seat, collapsible water retainer, weighted shower curtain and rod, slide bar with handheld shower, pressure balance valve, caulkless drain





# MODEL: APF6060BFPANDE Freedom Accessible Double Entry Shower Pan

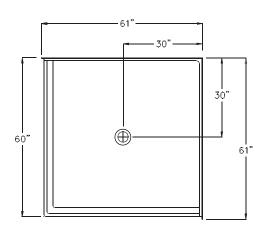
## **Submittal Data**

#### **Product Features**

- -61" x 61" x 4 1/2"
- One piece Double Entry Shower Pan
- 1 1/4" barrier free threshold
- Self-supporting and pre-leveled shower base eliminates mud setting
- Easy to clean applied acrylic
- Textured slip-resistant floor
- Center drain location

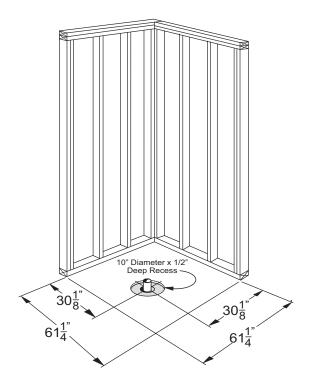
### **Code Compliance**

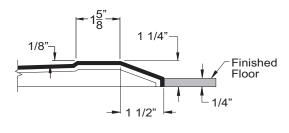
- IPC International Plumbing Code
- UPC Uniform Plumbing Code
- ANSI Z124.2 Standards for Plastic Showers
- CSA





FRONT ELEVATION





THRESHOLD VIEW