

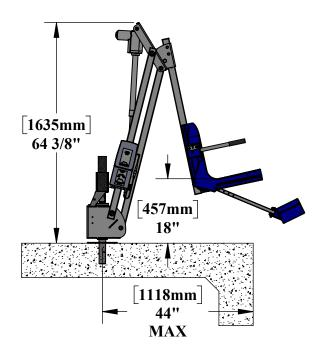
PRODUCT WEIGHT: 150lbs [68kg]

MAX WEIGHT CAPACITY: 400lbs [181kg]

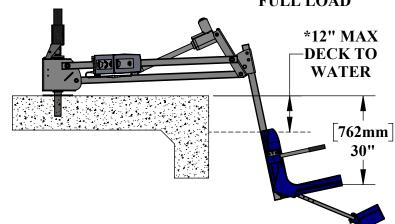
MIN ANCHOR SETBACK: 24" MAX ANCHOR SETBACK: 44" MAX WATER DRAFT: 12"

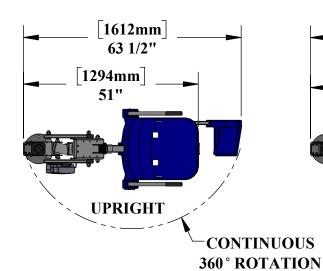
SEAT HEIGHT ADJUSTMENT: 6" IN 2" INCREMENTS

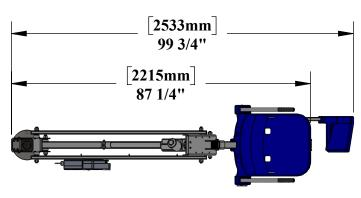
VERTICLE TRAVEL DISTANCE: 48"











EXTENDED

CE



1	<u></u>	- ®	
Aqua	Creek	Products	5

9889 GARRYMORE LANE MISSOULA, MT 59808 (406) 549-0769 FAX (406) 549-2602

NOTE:

*SPECIFICATIONS ARE SUBJECT TO CHANGE WITHOUT NOTICE

PRODUCT: MIGHTY 400		
PART#: F-MTY400		
SCALE:	1:28	DATE: 4/23/2019
DRAWN BY:	KR	REVISION: A